

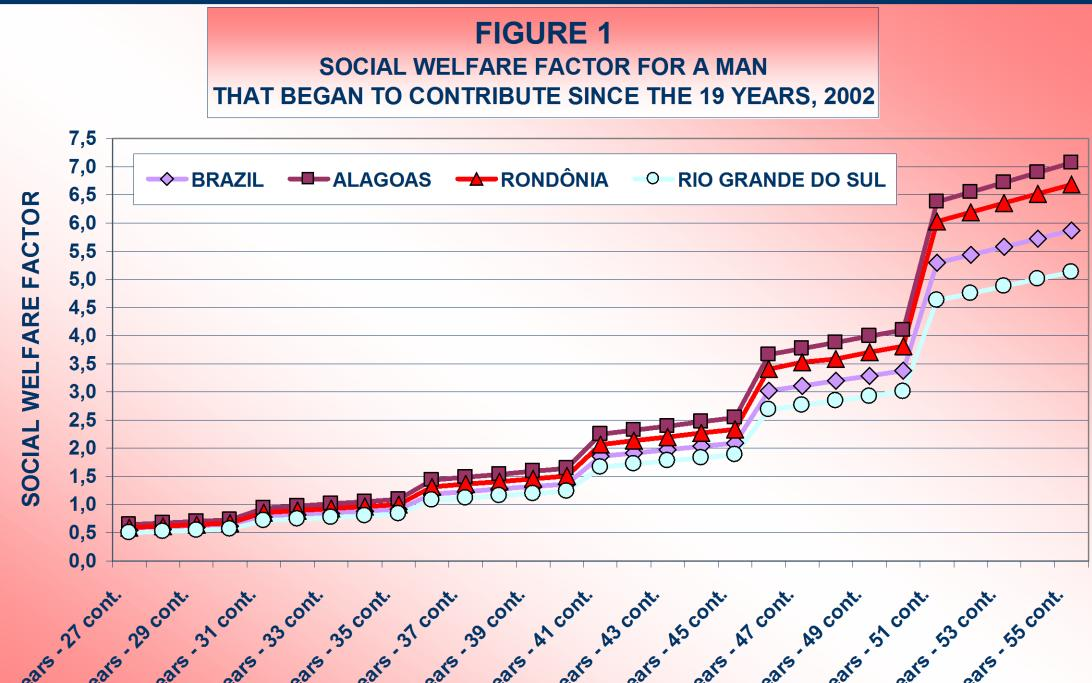
A CRITIC TO THE BRAZILIAN SOCIAL WELFARE FACTOR, **BY DIFFERENT LIFE EXPECTANCIES, ACCORDING TO THREE STATES OF THE FEDERATION AND SEX**

INTRODUCTION

SINCE 1995, THE SOCIAL WELFARE IN BRAZIL IS **PRESENTING A DEBIT IN ITS BILLS.**

THE FEDERAL GOVERNMENT HAS BEEN TRYING TO HEAL THE DEFICIT AND TO AVOID A LARGER HOLE IN THE FUTURE, DUE TO THE IMPACTS OF THE **POPULATION AGING.**

ONE OF THE APPROVED MEASURES FOR THE



SANTANA, Jomar (jomar@cedeplar.ufmg.br) **AMARAL, Ernesto** (ef@cedeplar.ufmg.br) FÍGOLI, Moema (coord.) (moema@cedeplar.ufmg.br)

RESULTS

FIGURES 1 AND 2 SHOW THE FACTORS FOR MEN AND WOMEN WHO STARTED THEIR **SOCIAL WELFARE CONTRIBUTION AT AGE OF 19.**

ALAGOAS STATE DISPLAYED THE LARGEST CALCULATED FACTOR. IT IS FOLLOWED, RESPECTIVELLY, BY RONDÔNIA, BY THE BRAZILIAN AVERAGE AND, FINALLY, BY THE RIO GRANDE DO SUL FACTOR.

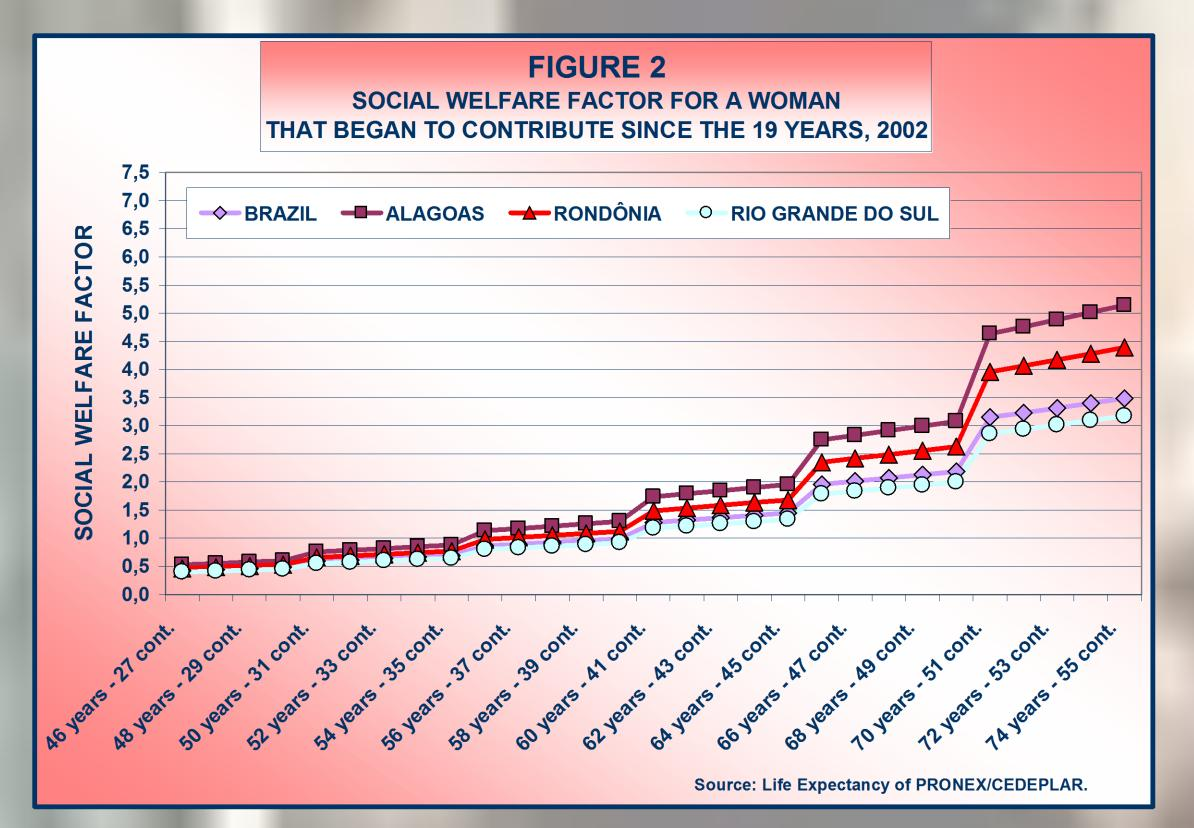
REFORM OF THE BRAZILIAN SOCIAL WELFARE, ESTABLISHES A FACTOR AS A COMPONENT FOR THE CALCULATION OF THE BENEFIT TO BE RECEIVED BY THE WORKERS WHEN THEY RETIRE.

THE LIFE EXPECTANCY BY AGE GROUPS OF THE 26 STATES OF THE FEDERATION AND THE FEDERAL IS COLLECTED FROM THE 2000 DISTRICT **PRONEX/CEDEPLAR RESEARCH (TABLE 1).**

THE STATES INCLUDED IN THIS RESEARCH HAVE LIFE EXPECTANCIES. ALAGOAS CONTRASTING PRESENTS THE SMALLEST LIFE EXPECTANCY, **GRANDE DO SUL PRESENTS THE** WHILE RIO **BIGGEST ONE AND RONDÔNIA APPEARS IN THE AVERAGE LEVEL.**



Source: Life Expectancy of PRONEX/CEDEPLAR.



THE SOCIAL WELFARE FACTOR HAS AN INVERSE CORRELATION WITH LIFE EXPECTANCY (TABLE 1). THIS IS A COMPENSATION TO PEOPLE WHO WILL HAVE SMALL LIFE EXPECTANCIES IN THE MOMENT OF THEIR RETIREMENT.

MEN'S LIFE EXPECTANCIES ARE SMALLER THAN THAT OBSERVED TO WOMEN THEN THE FACTORS USED TO CALCULATE THEIR WAGES BENEFIT WILL BE LARGER THAN **THOSE USED TO WOMEN.**

CONCLUSION

FACTOR CONTRIBUTES TO CREATION **REDUCTION IN THE SOCIAL WELFARE DEFICIT. HOWEVER,** ITS ATTEMPT TO TRANSFORM THE CALCULUS OF WAGE **BENEFITS FAIR ARE NOT VERIFIED. THE LIFE EXPECTANCY** BY SEX AND GEOGRAPHICAL AREA SHOULD BE USED WITH **MORE CAUTION.**

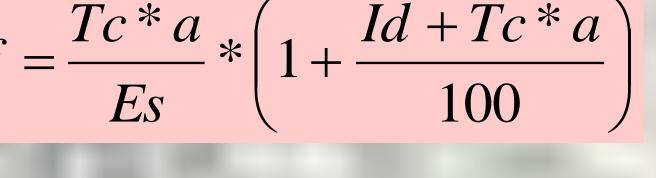
THE SOCIAL WELFARE **FACTOR CALCULUS**

BEFORE THE APPROVAL OF THE THE SOCIAL WELFARE FACTOR IS SOCIAL WELFARE FACTOR FOR THE NATIONAL CONGRESS, THE VALUE OF THE BENEFIT THAT THE WORKER SHOULD RECEIVE WAS A RESULT OF A SIMPLE AVERAGE OF THE LAST 36 WHERE: WAGES.

AFTER THE NEW LAW, THE WAGE BENEFIT (Sb) IS CALCULATED AS A MULTIPLICATION BETWEEN THE SOCIAL WELFARE FACTOR (f) AND THE AVERAGE 80% LARGEST THE INSURED **PERSON'S CONTRIBUTION WAGES, WITH INDEXATION (M)**:

Sb = M * f





Tc = TIME OF CONTRIBUTION OF EACH **INSURED PERSON**;

a = ALIQUOT OF CONTRIBUTION OF THE **INSURED PERSON FIXED IN 0,31;**

Es = LIFE EXPECTANCY OF THE INSURED PERSON IN ITS RETIREMENT DATE, AS **GIVEN BY THE IBGE, CONSIDERING BOTH SEXES NATIONAL AVERAGE;**

Id = INSURED PERSON'S AGE IN THE DATE OF THE RETIREMENT.

TABLE 1 LIFE EXPECTANCY, 2002								
	BRAZIL	ALAGOAS	RONDÔNIA	RIO GRANDE DO SUL	BRAZIL	ALAGOAS	RONDÔNIA	RIO GRA DO SU
0	65,83	59,93	63,33	69,26	73,72	65,85	70,71	76,5
5	60,93	55,11	58,43	64,31	68,80	61,01	65,79	71,6
10	56,15	50,49	53,64	59,40	63,95	56,32	60,95	66,6
15	51,37	45,89	48,87	54,51	59,11	51,66	56,12	61,7
20	46,62	41,32	44,14	49,63	54,28	47,01	51,32	56,8
25	41,92	36,83	39,48	44,79	49,47	42,40	46,54	51,9
30	37,27	32,44	34,91	40,00	44,68	37,83	41,79	47,0
35	32,70	28,18	30,45	35,25	39,92	33,30	37,07	42,1
40	28,22	24,06	26,12	30,57	35,19	28,85	32,40	37,3
45	23,85	20,12	21,92	25,97	30,52	24,52	27,80	32,5
50	19,62	16,39	17,90	21,49	25,92	20,34	23,29	27,8
55	15,59	12,92	14,11	17,19	21,44	16,37	18,93	23,1
60	11,84	9,76	10,62	13,17	17,13	12,66	14,76	18,6
65	8,46	6,97	7,50	9,51	13,06	9,29	10,88	14,3
70	5,55	4,60	4,87	6,35	9,34	6,34	7,42	10,2
75	3,21	2,72	2,82	3,79	6,10	3,87	4,54	6,67
80	1,51	1,39	1,41	1,94	3,52	2,02	2,40	3,69
Source: 2000 PRONEX/CEDEPLAR Rese								

BIBLIOGRAPHY

AFONSO, Luís Eduardo. 1996. A Previdência Social no Brasil – 1.1 Bases Históricas. Previdência Social e Fundos de Pensão Cadernos de Seguro - FUNENSEG, Rio de Janeiro-Brazil. MARQUES, Rosa Maria e BATICH, Mariana. 1999. Os impactos da evolução recente do mercado de trabalho no financiamento

da Previdência Social. Conjuntura Social, oct/nov/dec. Ministério da Previdência e Assistência Social. Brasília-Brazil. MARTINEZ, Wladimir Novaes. 2000. Parecer do Dr. Wladimir Novaes acerca do fator previdenciário. Conjuntura Social, jan/feb/mar. Ministério da Previdência e Assistência Social. Brasília-Brazil.

ORNÉLAS, Waldeck. 1999. O novo modelo previdenciário brasileiro: uma fase de transição. Conjuntura Social, apr/may/jun Ministério da Previdência e Assistência Social. Brasília-Brazil.

PINHEIRO, Vinícius Carvalho e VIEIRA, Solange Paiva. 1999. Reforma da Previdência no Brasil: a nova regra de cálculo dos benefícios. Conjuntura Social, oct/nov/dec. Ministério da Previdência e Assistência Social. Brasília-Brazil.

IN SPITE OF THE CHANGES IN THE FACTOR CALCULUS, THE REGIME OF SOCIAL WELFARE CONTINUES TO BE ONE OF SIMPLE PARTITION, SENSITIVE TO THE DEMOGRAPHIC CHANGES.

ALTHOUGH THE DEFICIT OF SOCIAL WELFARE MAY DECREASE, THE HOLE MAY BECOME LARGER IN A FEW YEARS.

THE PRESSURE OF THE POPULATION AGING, THE GREAT AMOUNT OF INFORMAL WORKERS, THE LACK OF FORMAL EMPLOYMENTS AND THE INEQUALITIES AMONG THE **RETIREMENTS TRANSFORM THE SOCIAL WELFARE FACTOR** IN A PALLIATIVE TO A LARGER PROBLEM THAT SHOULD BE SOLVED.